



Collision Repair Equipment and Tools for Premier Body Shops



We have come a long way together.



Dent Fix Equipment celebrated it's 40th Anniversary in 2019. We have had great partners through out the years and I want to thank each and everyone of you.

From the warehouse that stocks our equipment, to the distributor that works every day going from shop to shop, and finally the shop and technicians that put our tools to work. Thank You, from my crew here at "THE FIX".

Founded in 1979 by my father, Max Spitznagel, with one tool, the DF-1 Spitznagel Stud Welder. The first and original stud welding system from Germany that changed the way technicians repaired dents on steel. The high quality tool set the bar for us on quality and sent us down the road to where we are today. Can you imaging screwing holes into car panels to pull out dents? Well, I talked with a mobile distributor just the other day who had a shop doing just that. We still have our work cut out for us, our mission to help with the collision repair process is still our number one priority. We no longer offer the original stud welder, we now have our "Maxi" DF-505 series. Times have changed and so has Dent Fixing.

It is the work of continual advancement and huge potential of the collision repair industry that drives us every day. We do it with quality tools and the highest customer satisfaction as our foundation. This principle was set by that stud welder 40 years ago.

From day one, we have offered our customers the finest and that trust we hold with you will not diminish in the next 40 years.

All the best, Erik Spitznagel



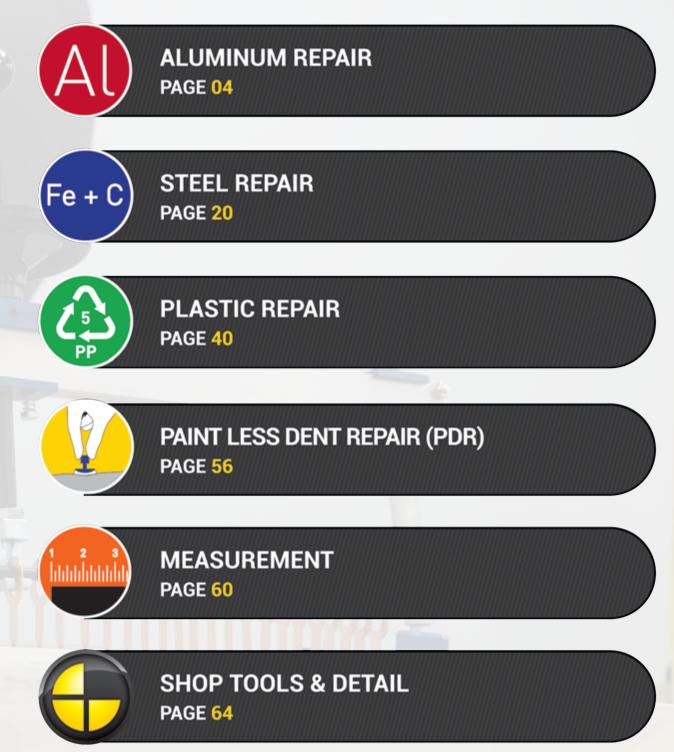


Collision Repair Equipment & Tools for Premier Body Shops

DENT FIX EQUIPMENT 1611 W 135th ST GARDENA CA 90249-2505

Website: www.EentFix.com Phone: (310) 349-1940 International: (310) 349-1940 Fax: (310) 349-1191 Facebook: /den:fixequipment Twitter: @dentfixequip Instagram: @dentfixequipment Email: info@dentfix.com

TABLE OF CONTENTS



©2020 DENT FIX EQUIPMENT

Dent Fix Equipment name, Dent Fix Equipment logo, and DF Dot logo are property of Dent Fix Corporation. All rights reserved. Dent Fix trademarks and slogans are not be used unless a written approval letter is issued by Dent Fix Equipment.

NOTICE: Equipment and tools listed in this catalog are subject to change based on Dent Fix's discretion. For an update tool listing please call or visit our website www.dentfix.com



Simply the BEST

Since 2006 we have been perfecting the most capable aluminum stud welding repair station. This is our most complete unit.

OV

The DF-900DX/E Aluspot Extended includes everything that the Ford Approved Aluspot (DF-900DX) has PLUS Aluminum-Head Hammer Set (DF-AH714), POM Nylon Dolly Set (DF-AB712), two more storage drawers, an in-cabinet electrical power strip, and a holster on the side of the cabinet to hang the heat gun. The most complete aluminum repair station on the market!

CONSUMABLES - See PG 9



INCLUDED (DF-900DX/E)

STUD WELDER: 110V HEAT GUN: 110V INLINE REMOVER 90PSI



ALUMINUM REPAIR

ALUSPOT ALUMINUM REPAIR STATION - DXE



110v	5	280 lbs.

Proven Solutions

Since 2006 AluSpot has been meeting the needs for aluminum panel repair. The DF-900DX Aluspot Deluxe is the most complete aluminum repair station "from the name you know and trust". FORD APPROVED! Here you have everything you need for aluminum repair, within easy reach in a self-contained system. The tools lock away so they do not wander the shop or become contaminated with the steel particles floating around the shop.

CONSUMABLES - See PG 9



110V POWER

STUD WELDER: 110V HEAT GUN: 110V INLINE REMOVER 90PSI



ALUMINUM REPAIR

ALUSPOT ALUMINUM REPAIR STATION - DX



ALUSPOT ALUMINUM REPAIR STATION - MINI



Discover Aluspot

Experience the quality of a premium aluminum panel repair station without breaking the bank.

Mini but Mighty. Any shop can invest in

Any shop can invest in the future and start reparing minor to moderatly damaged aluminum panels.

POWER

Aluspot Welder

The DF-900B Mini Aluspot Repair System from Dent Fix Equipment is designed to operate as the main unit or as satellite unit. The Aluspot Mini utilizes some of the same Dent Fix innovations and premier equipment as the larger Aluspot systems but at a fraction of the price. Now any shop can invest in the future and start repairing minor to moderately damaged aluminum panels.

Tool List - See PG 9







ALUSPOT ALUMINUM REPAIR STUD WELDER | PULLERS | SHAPING | CONSUMABLES

STOP REPLACING ALUMINUM PANELS - REPAIR THEM AND PROFIT INSTEAD









REPLACEMENTS





ALU-MAGNESIUM STUDS M4x25 | 500 pc DF-900PM/500

ALU-SILICON STUDS M4x25 | 500 pc EF-900PS/500



PULL FINGERS 1 PIECE DF-900PF



6 PIECE DF-710BW

REPLACEMENT B .ADE 1 PIECE DF-900BFH

DF-900DXE

DF-900DX

SIDE-BY-SIDE COMPARISON

INCLUDED	DXE	DX	В
110v Cap. Discharge Stud Welder		•	•
Alu-Silicon Studs		•	٠
Alu-Magnesium Studs	•	•	٠
Spitznagel Pull Fingers			٠
T-Puller			٠
Squeeze Puller			
Leverage Puller			
Bridge Puller			
Stud Cut Pliers			
Infrared Temp. Gauge			
Heat Gun			
3 PC Hammers (Steel)			
3 PC Hammers (Alumin.)			
2mm Soft Face			
35mm Dead Blow Hammer			
2 PC Nylon Chisels			
12 PC Nylon Dollies			
3 PC Steel Dollies			
Heat Gun Holster			
Shoe Handle Brush			
Tooth Brush			
Inline Pneumatic Paint Remover			
Fiber Discs			
Power Strip			
5 Year Warranty			
Body File + 350mm Blade			-
Safety Glasses			
5 Drawers			
3 Drawers			
Dust Cover			
Dust cover			

S.

ALUARC ALUMINUM REPAIR STATION - DXE

Drawn Arc-Weld

means stronger weld with minimal penetration to the underside of the panel.Argon gas shielding creates a contaminent free weld.

10V

POWER

KEY WELDER: 110V HEAT GUN: 110V INLINE REMOVER: 90PSI The **DF-900ARC/DXE** AluArc Extended is the next advancement in aluminum repair. Capable of creating extremely strong welds with minimal back panel penetration. With lift arc welding the key is lifted from the panel creating and arc that melts the tip of the key, which then drops to the panel fusing it with panel. The host panel is not used. Because keys can be welded straight into crease, your pulls will be more precise and effective. Keys have great strength for heavy pulls.

CONSUMABLES - See PG 13



INCLUDED (DF-900ARCDX/E)

DF-900ARC	100 pc Flat Keys	50 pc	DF900TP	DF-900SP	DF-900LP	1
DF-900BP	That Keys	DF-358	DF-900HG	DF-900PFH	DF-900CPH	DF-900RCH
DF-900SFH	DF-900DBH	DF-900BHND	DF-900RHND	DF-900DEND		DF-900TTD
DF-900HLD	DF-900CVD	DF-700T	DF-900SSB	DF-AH714	DELUXE Aluminum POM Do Power Heat Gun MORE DI	Hammers, olly Set, bank, Holster, &
DUST COVER	DF-900BFH	DF-900BFH	DF-900SSBS	DF-AB712		



ALUARC ALUMINUM REPAIR STATION - DXE







For heavy pulls, multiple keys create an extremely strong pulling tab.

ALUARC ALUMINUM REPAIR STATION - MINI



Weld Keys Close For heavy pulls multiple

keys create an extremely strong pulling tab.







Small but Mighty

Superior performance packed into a compact package.

110V POWER

Aluarc Welder GAS: ARGON (Not Included)

The DF-900ARC/B Mini AluArc Aluminum Repair System is designed to operate as the main unit or as satellite unit and utilizes some of the same Dent Fix innovations and premier equipment as the larger AluArc systems but at a fraction of the cost. Now, any shop can invest in the future and start repairing minor to moderately damaged aluminum panels.

> Tool List & Consumables - **PG 13**





ALUARC COMPARISON & CONSUMABLES

ALUARC ALUMINUM REPAIR KEY WELDER | PULLERS | SHAPING | CONSUMABLES

STOP REPLACING ALUMINUM PANELS - REPAIR THEM AND PROFIT INSTEAD



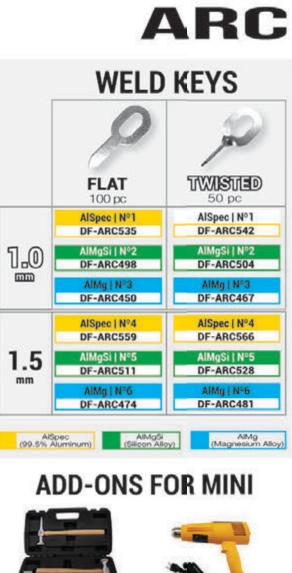


ALUARC Extended DF-900ARCDX/E

DF-900ARC/B

SIDE-BY-SIDE COMPARISON

INCLUDED	DXE	В
Alu-Arc Key Welder		٠
Alu-Silicon Weld Keys (AlMgSi)		٠
Alu-Magnesium Weld Keys (AlMg)		٠
T-Puller		٠
Squeeze Puller		
Leverage Puller	•	
Bridge Puller		
Key Cut Pliers		٠
Heat Gun	•	
3 PC Hammers (Steel)		
3 PC Hammers (Alumin.)	•	
2mm Soft Face		
35mm Dead Blow Hammer	•	
2 PC Nylon Chisels		
12 PC Nylon Dollies		
3 PC Steel Dollies		
Heat Gun Holster		٠
Shoe Handle Brush	•	٠
Tooth Brush		٠
Inline Pneumatic Paint Remover		
Fiber Discs	•	
Power Strip		•
5 Year Warranty		
Body File + 350mm Blade		
Weld Protection Glasses		
5 Drawers		
Dust Cover		
Tank Regulator		•



ALUMINUM HAMMERS **1 PIECE** DF-AH714



HEAT GUN 1 PIECE **DF-900HG**

DENTFIX.COM

ALUMINUM HAMMER SET

DF-AH714

- · Solid aluminum head
- Avoid cross contamination
- · Lightweight with more forgiving strike
- · Less likely to stretch aluminum panel
- Maintenance free



PERFECT FOR ALUMINUM AVOID GALVANIC CORROSION GENUINE HICKORY HANDLES

NYLON DOLLIES

DF-AB712

SOLID POM NYLON NON-CORROSIVE





- · Non-Corrosive Perfect for Aluminum Repair
- · Non-Marking When working with metal
- · Molded Case Tools kept organized & clean
- Maintenance free



ALUMINUM REPAIR

HAMMER-ON VS HAMMER-OFF TECHNIQUE

When used properly, the two metal working techniques are very effective at repairing aluminum panels. The hammer-off dollying technique is used when first returning the dent to the original shape. Use the first in, last out rule which means to work the dent in reverse, starting outside of the dent and working towards the point of impact. The tools best suited for hammer-off are highly polished steel hammers and rubberized steel core (DF-AB711). Aluminum can easily stretch, so use caution. Hammer-on is used by experienced technicians with lightweight aluminum hammers (DF-AH714) and Nylon dollies (DF-AB712) when smoothing the metal into its final position. Light tapping is used to finish.



RUBBERIZED DOLLIES

DF-AB711



RUBBER SHELL STEEL CORE





- Rubberized Better for soft aluminum
- · Steel Core Dense center, good heft
- · Case Dollies are isolated & protected
- Maintenance free

Air Powered

8 To

Using regulated air, consistant pneumatic pressure is applied through the installation process.

PRESSURE

Pneumatic Operation Install | Punch Hole Flatten | Remove

Adjustable Pressure

ns

The DF-SPR67 Self-Piercing Riveter most versatile and precise riveter available. Pressure application is easily adjusted and can be consistently set with the read out dial. The pressure and speed controls increases accuracy and enable the rivets to be inserted without panel distortion. Choice of C-clamps and dies sets creates versatility for all makes. All metal construction ensures years of use.

CONSUMABLES - See PG 19

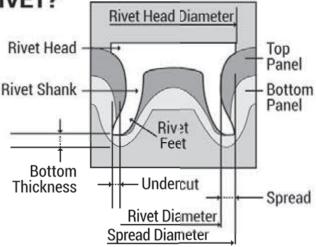


INCLUDED (DF-SPR67)

INCLUDED WITH DF-SPR67 Self-Piercing Riveter Kit	SPR - 3mm	SPR - 5mm	Extracting	Hole Punch	Flow Form
33 SELFARENCIA INVESTIG	DF-SPR/AD Flattening	DF-SPR/BD HR2 Arm	DF-SPR/ED SAMPLE	DF-SPR/TD O-Fing	DF-SPR/FD Wrench
	DF-SPB/D17	DF-SPRHR2	RIVETS	x4 DF-SPROR	DF-SPR/WR

WHAT IS A SELF-PIERCING RIVET?

Self-Piercing Riveting (SPR) is a cold forming technique used to join to panels together with no heat or pre-drilled holes needed to install. The self-piercing rivet pierces the top sheet and forms a mechanical interlock with the bottom sheet without pentrating the back panel.



SELF-PIERCING RIVETER

Kit Includes: Self-Piercing Riveter HR2 Arm (DF-SPRHR2) SPR Matrix Set 3mm (DF-SPR/AD) SPR Matrix Set 5mm (DF-SPR/BD) SPR Matrix Extracting Set (DF/SPR/ED) Hole Punch Matrix Set (DF-SPR/TD) Flow Form Matrix Set (DF-SPR/FD) Sample Set of SPR rivets Arm Locking Pin Grip Handle & Shoulder Strap Blow Molded Case

> Optional Upgrades: Low Prcfile Arm (DF-SPRHR1S) Large Arm (DF-SPRHR3) Work Stand (DF-SPR68WS)

> > CLAMP WEIGHT 8.05 LBS BODY WEIGHT 7.15 LBS



Inside the Case

Operation	PSI∗	Capacity
Pneumatic	90 Min 115 Max	8 Bar
Heads	Warranty	Readout
SPR, Extract, Flow, Punch	1 Year	Dial Display

3.14"

8.5

40000

*** USE AIR REGULATOR**

SELF-PIERCING RIVETER UPGRADES

SMALL ARM DF-SPRHR1S



LARGE ARM DF-SPRHR3

13.6"



ALUMINUM REPAIR



SELF PIERCING RIVETS

ZINC COATED



(200 pc)

DF-SPR33

5.3 x 4.0mm (100 pc) DF-SPR54

5.3 x 5.0mm (100 pc) DF-SPR55



5.3 x 6.0mm (100 pc) DF-SPR56

5.3 x 7.0mm (100 pc)



5.3 x 8.0mm (100 pc) DF-SPR58



5.3 x 9.0mm (100 pc) DF-SPR59



(200 pc)

DF-SPR34



MAXI STEEL REPAIR STATION

Game Changer

With today's thin sheet metals, The MAXI is the best way to pull without damaging the panel. Light to heavy pulls, The MAXI does it all.



Ultimate Steel Dent Puller Increases efficiency & productivity WELD • PULL • TWIST The DF-505/220V MAXI Steel Dent Repair Station is a 220 volt single phase steel dent pulling station that provides the technician with the power they need to shrink, pull rocker panels, hail damage, creases, and dents in hard to access areas and all types of metal damage. Just WELD > PULL > TWIST. The efficiency of this tool increases the workers productivity while producing a cleaner, better repair.

CONSUMABLES - See BELOW










POWER CABLE	PHASE	WELDING CABLE
18 FEET	SINGLE	9 FEET





- Fine finish work
- · Weld rod slides in easily

Uses DF-503 short weld rod (Not Included)



PIECE

MAXI STEEL REPAIR UPGRADES





Great Value

The Hammer Head gets you the pulling capabilities you need. Working the same technique as The Maxi, Weld • Pull • Twist. Efficiency and low heat signature make this a must have over conventional stud welders.

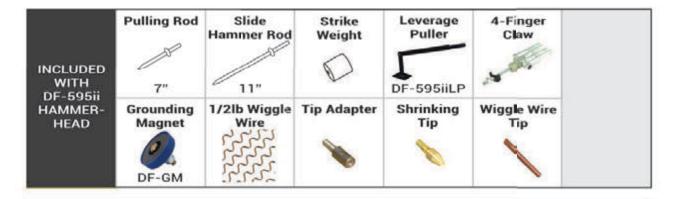


Good Steel Dent Puller that increases efficiency & productivity Replace your stud welder with our 110 volt **DF-595ii Hammer-Head**. This efficient unit provides the technician with the means to higher productivity and better results. It's like having sticky fingers and being able to pull dent with your hand.

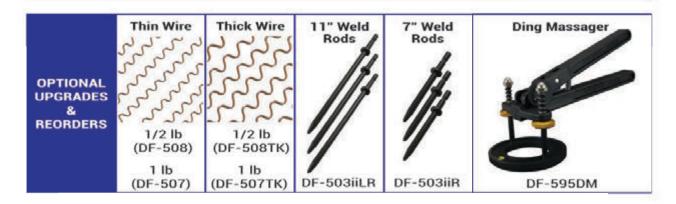
The leverage puller allows for controlled pulls. The slide hammer gives you taping and wiggle wire and claw is good for crease pulling. 1 year warranty. Works with a 30 amp breaker.

CONSUMABLES - See BELOW





SAME GREAT TOOL, DIFFERENT NAME



HAMMERHEAD STEEL REPAIR STATION



Kit Includes:

Wiggle Wire Tip Shrink * Adapter Tip 1/2 lbs Wiggle Wire 4-Finger Claw Slide Hammer Rod & Weight Short Pull Rod Leverage Puller (DF-595iiLP) Ground Magnet (DF-GM)

> **Optional Upgrades**: See Previous Page

VOLTAGE	BREAKER	WELDING CABLE
110v	30 amp	6 ft

)5ii

59

=_

D)

MULTI-HEAD HAMMER SET

DF-HK111

- Quick changing heads
- · 9 Interchangeable heads
- · 3-head ring hammer included
- · Blow molded case
- Simplify your tool box

DOOR SKIN PLIERS DF-DSP310

- · Holds the door skin securely in place
- Provides clamping without interrupting flange fold over



FLEXIBLE FENDER PULLER

DF-HD0140

- · Hinged hooks pivot
- · Shapes to the curve of the fender
- Pulls 1.5 ton
- Pull core supports

RING HAMMER

DF-903

- · 3 hammer heads in 1 tool
- · Easy to use multi-tool
- · Fits into tight spaces
- · Solid hit from small tool
- Ultimate utility



DRILL BITS

Spot Weld Bits for Chuck Drill





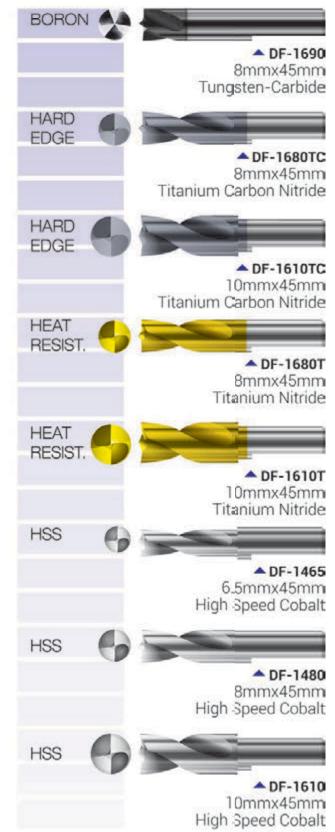
DF-1786VP Variety Bits Multi-faceted no slip shank. Variety pack of 5 bits of the hardest coating available! Titanium Carbo-Nitride (HSSE-TiCN) coated drill bits. Includes one 6mm, three 8mm, & one 10mm bit.



DF-1780T Bit 8x80mm Titanium Nitride Drill Bit Specifically designed for the rigors of spot weld drilling, German made bits can be used with any 3/8" drill. Centering nib prevents bit from walking.



DF-1780 Bit 8x80mm High Speed Cobalt Drill Bit Specifically designed for the rigors of spot weld drilling, German made bits can be used with any 3/8" drill. Centering nib prevents bit from walking.





SPOT ANNIHILATOR SPOT WELD DRILL KIT

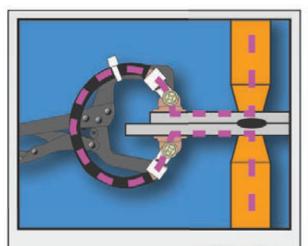


SHUNTING PLIERS

DF-SP360

- Required by I-CAR for STRSW E-coated panels
- · Shunts the current flow
- · Thick copper wire and pads
- · Ensure proper welds





Why Use Shunting Pliers?

Squeeze-type resistance spot welding (STRSW) sometimes requires additional measures, in the form of shunting the current flow, to create a successful spot weld.

Conductive coatings on steel, such as zinc or weld-through primer increase the resistance but a successful weld can be accomplished. Non-conductive coatings on steel, such as E-Coat (a corrosion-resistant primer applied to parts by the manufacturer) inhibit the completion of the spot weld.

The E-Coat on the mating surfaces can be saved when using STRSW with the use of the Dent Fix Shunting Pliers (DF-SP360). Simply remove the coating from only the outside surfaces, position the shunting clamp at the spot weld site, and the spot weld is made at the adjacent site. The current chooses the path of least resistance when confronting the non-conductive E-Coat, the shunting pliers facilitates the electrical current from one side to the other. The E-coat at the mating surface burns away. The process is very quick and despite the fact most of the current flows between the electrode tips the current detour was brief but necessary.



MICRO WELD CLAMPS

DF-MC201

- Generates strong clamping force
- Great low profile
- Secure for pinch and spot welds
- Screw top close to secure
- 4 clamps per pack

SURGE PROTECTOR DF-601A

- Protects electronics from surges
- For 12 & 24 volt systems
- Lifetime warranty
- Made in the USA
- DO NOT USE ON HYBRIDS



ELIMINATOR INLINE DECAL & UNDERCOATING REMOVER

RIGHT ANGLE DF-701

- Compact design
- Works best in tight areas
- · Remove thick seam sealer
- Undercoating can be removed
- Decal wheel & 3 coarse brushes

OFFSET ERASER WHEEL INCLUDED!





ORIGINAL DF-705 Decal Eraser Softer Will not burn the paint. The perfect tool for cleanup of moldings.



TOUGHER DF-705D Offset Eraser More Durable Perfect for the removal of large decals such as those found on delivery vans.



DF-702C Coarse Brush The flex allows the brushes to compress in tight corners and contour themselves over lipped edges and curved corners. Makes fast work of bed liner.



If you don't have one you need one. With the Coarse brush, undercoating and seam sealer are stripped away easily and cleanly, right down to the bare metal. The brushes do not clog up. Remove rust and scale. The fine brush is perfect for getting paint out of tight spaces. The geared Decal Eraser will strip a 2 foot by 2 foot decal in less than 2 minutes with no paint burn. The eraser is ideal for removing the adhesive backing on moldings and badges. The tool carries a year warranty and our guarantee of complete satisfaction.



ELIMINATOR INLINE DECAL & UNDERCOATING REMOVER




REQUIRED PRESSURE	AIR CONSUMPTION	FREE SPEED
90 PSI (-6 bar)	4 CFM	3,500 RPM
AIR INLET	REQUIRED HOSE SIZE	TOOL WEIGHT
1/4" NPT	3/8" ID (9.5mm)	2.6 lbs (1.2Kg)





PREMIER AUTO BODY TOOLS & EQUIPMENT Since 1979





ANGLED FINGER SANDER

DF-FBS20

- Guide keeps grinder in place
- Compact design
- · Works best in tight areas
- · Body rotates for access

LONG GRINDER DF-19315CR

- Reach into corners to grind
- Extra long handle
- · Shield rotates left and right
- · Fits into tight work spaces
- 6.3 bar, 90 PSI



FINGER SANDER

DF-FBS16

- Gets into tight spaces
- Interchange belt
- Sand down a weld
- · Grind rough metal spots
- 328x10mm belt

PANEL SAW DF-PS36

- · Set the depth of the cut
- Cut through top panel only
- Double grip handle for firm control
- Guide helps keep the line straight



SLOT & HOLE PUNCHES



PNEUMATIC HOLE PUNCH

6 IN 1 PUNCH 90 DF-MP050K • Punch & Flange Kit PSI Pneumatic operation • 4.0, 5.5, 6.5, & 8.0mm Punch **6 TOOLS IN ONE CASE** • 8.0mm Deep Punch/Flange · Blow molded case SPITZ FLANGE WIDTH 1 INCH WARRANTY 1 YEAR



WORKING WITH PLASTIC

4 THINGS TO REMEMBER

The many types of plastic used to construct automotive parts presents special challenges for auto repair facilities when repairing damaged parts. At Dent Fix, we've identified four critical areas of concern to keep in mind when performing plastic repairs. These include:

- 1. Plastic Types
- 2. Nitrogen Welding
- 3. Airless Welding
- 4. Hot Stapler

1. Plastic Types

Most plastic parts will have the type of plastic that the part is made of stamped on it. Dent Fix plastic rod packages will weld most types of plastics found on an automobile. The following is a list of the plastic welding rod offered and the corresponding stamp that may be found on the part, as well as typical parts that may be made from the type of plastic.

Polypropylene "PP"

PP, PP/EPDM, PP / T20, TPO, TEO, TSOP. Bumper covers, valance panels, headlights, fuse boxes, air intake parts, engine covers, underbody covers, fluid tanks, rocker moldings, fender flares, trim panels, valance panels, case moldings & core supports.

ABS "ABS"

ABS, ABS + PC, ABS + PA.

Grilles, cowl grilles, dash bezels, mirror covers, car door handles, trim panels & finish panels.

Polyethylene "PE"

PE, LDPE, HDPE, Fender liners, splash shields, PPE. fluid tanks, & underbody covers.



Polycarbonate "PC"

PC, PC + ABS, PC + PBT Bumper covers, finish panels, dash parts, core supports, & Saturn door skins

Polyurethane "PUR"

PU, PUR, PRIM, RIM, TPU, TPUR. Bumper covers, rocker moldings, case moldings. These parts are typically found on older or low production vehicles like the Corvette.

2. Nitrogen Welding

Clean the part on both sides with soap and water, sand the inside with 80 grit sand paper on a dual action sander. When welding on the inside of the panel first, it is usually best to leave the outside painted.

Tape the crack together on one side with aluminum tape to hold it while welding.

It is usually best to cut a V groove along the weld run into the part the same width of the rod that you intend to use.

Weld Temp Chart (EZ Nitro Welders)

Polyethylene	5	ABS	5
Polypropylene	6	Polycarbonate	7
Polyurethane		Not used	

Direct the heated gas from the nitrogen torch at a 45 degree angle into the corner where the welding rod and part meet heating both the rod and part evenly and equally.

Hold the welding rod approximately 3" from the base, push the rod straight down into the part until it begins to flex. Weld into the heat, pushing straight down on the rod while allowing the rod to roll into the heat. Weld speed should be 4" to 6" per minute.

3. Airless Welding

Some plastics such as polyurethane can only be welded with the airless welder using the rod feed tip.

Clean the part on both sides with soap and water, sand the inside with 80 grit sand paper with a dual action sander. It is usually best to leave the paint on the outside when doing the inside weld, if the first weld will be the inside weld.

Tape the crack together on one side with aluminum tape to hold it while welding.

Cut a tight V groove 60% deep into the part.

Set the temperature to the appropriate tempera-

ture for the plastic being welded.

Weld Temp Chart (EZ Nitro Air Welders)

Polyurethane	5	ABS	5
Polyethylene	5	Polycarbonate	7
Polypropylene	6		

The temperature should be hot enough to turn the plastic liquid, but not hot enough to cause it to boil

Press the feeder tip onto the part over the V groove. Push the rod through the feeder tip and into the V groove filling the V groove completely.

After filling the V groove with plastic rod use the airless torch to smooth the welded rod by pushing the plastic deeper into the V groove.

Turn over the part and remove the aluminum tape. Cut a tight V groove through the crack exposing a complete strip of the back side welded to allow the front and back welds to commingle.

Smooth the weld with the airless torch. Finish by sanding the weld area with 80 grit paper on a dual action sander.

4. Hot Stapler

Repair thermoplastic parts instead of replacing with a Hot Stapler Kit. This tool heats up a stainless steel staple to be installed in the plastic parts, adding rigidity and restoring integrity.

What Staple to Use

Z-Clip: Stitch Tears (DF-800ZC)

Most versatile. Designed for repairing general tears the Z shape forms a natural stitch. Usually used for small and delicate tears with not much obstructions. This staple is placed at 1 to 1.5 inch intervals on straight breaks and open areas. Tighter staple intervals can be used on curved cracks and high load bearing areas.

N-Clip: High Vibration (DF-800NC)

Some straight cracks might be located in high vibration areas like plastic supports under the hood. To counteract the vibrations, these clips are used because the larger footprint. The extra width covers more surface area and larger footprint allows it to be used horizontally and vertically.

M-Clip: Outside Corner (DF-800MC)

The inside corner of a broken part might not be accessible from the backside. Using the M-Clip on the front of the repair not only allows for the repair to be performed, but also saves time by not having to remove the part from the vehicle. These areas are usually right angles, bends and joints.

V-Clip: Inside Corner (DF-800VC)

A great selection for the inside corners of right angles. The major advantage is to reinforce 90 degree angles from the inside which also can conceal the repair to the back side. Use smaller intervals to create a stronger spine or connect a support tab.

W-Clip: Grip Corner (DF-800WC)

The specialized W shape really comes handy when a V-Clip will not work. This shape adds extra support to thicker gauge plastic. The ridges provide more stable surface areas for the staple to reinforce the corner. Typical applications are for thick cornered areas and structurally load-bearing joints.

S-Clip: Stitch Holes (DF-800SC)

This staple is a specialty staple that can be used in specific areas like round curves and also in areas where there is little obstruction. When used on open area cracks for best results, after submerging the staple into the plastic give a clockwise twist, about ½", while the staple still hot. This twist helps to further reinforce the repair area.

U-Clip: Rounded Corner (DF-800UC)

Another curved application, this staple can help with a rounded corner. This is an alternative to the M-Clip which would leave exposed staple. Also effective in curved areas around screw and plastic rivet hcles.

How to Hot Staple

Join the adjacent pieces of the repair area together to restore the original form.

Using the Hot Stapler, heat up the staple and press it gently to set. Apply light, controlled pressure. When pressed too hard it can bend or penetrate through the repair area.

When the StapleClips® is half way through the repair surface, you may give a little twist to the S and Z StapleClips® to lock laterally in the plastic, then release the On/Off Switch button on the grip. Wait for a few seconds until the repaired gets firm. Next, draw the StapleClips® out of the prongs.

When repairing damaged areas with considerable length, please repeat the procedure 2-5 at intervals of 1-3 cm.

With a gloved hand simply snap off the Dent Fix Breakaway® StapleClips®.

Grind off excess or file any remaining staple above the service, using a sander or grinder. Smooth ridges or fill any gaps with the plastic rods and Finishing Iron included in the kit.

Finish as necessary with texture and paint.

EZ NITRO PLASTIC WELDER GENERATOR

No More Tanks


Save Money! Convert shop air into nitrogen to run at a much lower cost than refilling tanks. The **DF-EZN1G EZ Nitro Plastic Welder Generator** eliminates the need for refilling nitrogen tanks and has a smaller footprint taking up less space in the shop thanks to its onboard nitrogen generator. The proprietary Flow Adjust Switch Technology (FAST) system makes the DF-EZNIG the easiest nitrogen welder to learn and use.

CONSUMABLES - See BELOW



NITROGEN WELDER: 110V N2 Generator: 90PSI HEAT GUN: 110V







EZ NITRO PLASTIC WELDER GENERATOR



NITROGEN PRESSURE	AIR PRESSURE	WEIGHT
20 PSI	20 PSI	54 lbs.

EZ NITRO PLASTIC REPAIR STATION - DXE



Ditch the bottle. Save yourself from refilling

save yourself from refilling nitrogen bottles! Convert shop air into N2 instead of paying for refills.



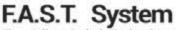


à

Prov Allanda Sala

REPAIR STATICN

DF-EZNIG/DKE



Flow Adjust Switch Technology makes the DF-EZN1G/DXE the easiest nitrogen welder to learn and use. It simplifies nitrogen welding and eliminates flow adjustments by the user.



N2 Welder

The **EZ Nitro DXE** is the most comprehensive plastic work station available. All the tools needed bundled in one tight package. From grinders to hot staplers, everthing is included to help you profit from the repair of expensive plastic parts. Improve shop efficiency by turning light hit vehicles faster. On board nitrogen generation just makes this a sweeter deal. Everthing locks away to protect your investment.

Tool List - See PG 45



PLASTIC REPAIR



WARRANTY

EAL

Made In USA

GAS WELD | AIR WELD | HOT STAPLER | GENERATOR

STOP THROWING AWAY BUMPER COVERS - REPAIR INSTEAD OF REPLACE

EZ NITRO G

Nitrogen Generator

EZ Nitro Plastic Welder

Airless Plastic Welder

Heat Gun (DF-900HG)

Plastic Welding Rods:

ABS, Polypropylene,

Polycarbonate, Polyethylene,

Heat Gun Holster

(DF-EZN1-AT150)

& Polyurethane

Aluminum Tape

DF-EZN1/G



EZ BOTTLE FED DF-EZN1

EZ Nitro Plastic Welder* Airless Plastic Welder Heat Gun (DF-900HG) Heat Gun Holster Aluminum Tape (DF-EZN1-AT150) Tank Reglator Tank Brackets Plastic Welding Rods: ABS, Polypropylene, Polycarbonate, Polyethylene, & Polyurethane * Nitrogen Tank not included, needs to be locally sourced.

UPGRADE TO NO BOTTLE: DF-EZN1G N2 Generator (Pg 46)





EXTENDED DXE DF-EZN1G/DXE

Nitrogen Generator EZ Nitro Plastic Welder Airless Plastic Welder Hot Stapler Kit (DF-800BR) Mini Die Grinders (DF-DG5227) Heat Gun (DF-900HG) Double End Nylon Dolley (DF-900DEND) Round Head Nylon Chisel (DF-900RHND) Aluminum Tape (DF-EZN1-AT150) Multi-Clip Pliers (DF-625) Plastic Clip Pliers (DF-624CP) Clip Lifter (DF-618CL) Hand Seamer (DF-EZN1HS) Ring Hammer (DF-903) **Dust Cover** Utility Wedge Set (DF-609) Plastic Lever Scraper (DF-WK20) Plastic Welding Rods: ABS, Polypropylene, Polycarbonate, Polyethylene, & Polyurethane

EZ NITRO GENERATOR

DF-EZG1

Upgrade any brand of Plastic Welder with the EZ Nitro Generator and "Ditch the Bottle", Never Run out of Nitrogen AGAIN! Dent Fix's revolutionary Dual Chamber Separating System transforms your compressed shop air into an endless supply of both regulated & high pressure nitrogen. BONUS: You can also fill your customer's tires with beneficial nitrogen and/or safeguard the internals of your pneumatic tools by powering them with nitrogen from the EZ Nitro Generator!

UPGRADE YOUR BOTTLE-FED WELDER!



MINI DIE GRINDER DF-DG5227

Compact design fits perfectly into the hand and the cushioned grip allows for long hours and less vibration. The adjustable air speed and whisper quiet operation make this the perfect grinder.



1/2" Round Carbide Burr (DF-CB05) 3/8" Tapered Carbide Burr (DF-CB03) 1/8" Straight Carbide Burr (DF-CB12)



HAND SEAMER DF-EZN1HS

Wide flat nose is perfect for forming plastic lips, tabs, and flanges when performing plastic repair. Heavy duty solid construction.

HOT AIR WELDER DF-EZA1

Simply plug into a 110V socket and begin welding damaged plastic parts back together! Adjustable heat setting for multiple plastic types. Includes plastic welding rod samples, smoothing tip, and feeder tip.



Upgrade your Tank Nitrogen Welder Never run out of Nitrogen



SAVE MONEY & LIMIT DELAYS Convert shop air into N2 instead of paying for refills



AWARD WINNING INNOVATION Dual Chamber Generator for On-Demand N2



AVOID SAFETY CONCERNS Ditch the risks of managing tanks





Made In the USA

HOT STAPLES / PATCH MESH





DF-800WC/50 (50 pc) DF-800WC/250 (250 pc)





DF-800NC/50 (50 pc) DF-800NC/250 (250 pc)





DF-800ZC/50 (50 pc) DF-800ZC/250 (250 pc)





DF-800SC/50 (50 pc) DF-800SC/250 (250 pc)



DF-800MC/50 (50 pc) DF-800MC/250 (250 pc)





DF-800UC/50 (50 pc) DF-800UC/250 (250 pc)



Patch Mesh DF-800PM





DF-800VC/50 (50 pc) DF-800VC/250 (250 pc)

HOT STAPLER DELUXE DF-800BR

THE ORIGINAL HOT STAPLER MADE IN AMERICA





- · Installs staples to repair tears in plastic
- · Saves thermoplastic parts from the trash
- · Crafted to be compact & lightweight
- No base station

VOLTAGE	WEIGHT
110v	5 lbs
MADE IN	WARRANTY
USA	5 YEARS



Hot Stapler Finishing Iron (DF-800SI) x50 U-Clip (DF-800UC/50) x50 S-Clip (DF-800SC/50) x50 V-Clip (DF-800VC/50) x50 M-Clip (DF-800MC/50) x50 W-Clip (DF-800WC/50) x50 N-Clip (DF-800NC/50) Blow Molded Case





HOT STAPLERS & STAPLECLIPS

LI-ION BATTERY HOT STAPLER DF-600BR

Three functions in one

- · Install hot staples, airless weld plastic, and smoothing iron.
- · Hand held unit is small in stature but very capable in tight spaces
- · Foam inserts included with the case



Kit Includes: Main Unit, Hot Stapler Head, Iron Head, Air Welder Head, Plastic Rod Samples, Staple Samples, Patch Mesh, and case with foam insert

HOT STAPLER BASIC DF-400BR



Kit Includes: Hot Stapler x50 S-Clip StapleClips (DF-800SC/50) x50 V-Clip StapleClips (DF-800VC/50) x50 M-Clip StapleClips (DF-800MC/50) x50 Z-Clip StapleClips (DF-800ZC/50)

VALUABLE TOOL





- Installs staples to repair tears in plastic
- · Saves thermoplastic parts from the trash
- · 3 heat settings: Light Duty, Regular, HD
- Handle + base station

VOLTAGE	WEIGHT
110v	6 lbs
MADE IN	WARRANTY
TAIWAN	1 YEAR



PLASTIC DISASSEMBLY TOOLS

EVERAGE

MULTI-CLIP PLIERS

Multiple tools in the palm of your hand

- · Remove, pry, or cut tabs
- Disassemble clips
- · Also cuts tubing or zip ties





- · Utility wedge set
- Use for door wedges
- Great for molding removal
- Solid plastic construction
- 30 & 60mm wedges
- One clip tool

WEDGE LIFTER DF-WK20

- Perfect for glass removal
- Also use as a door wedge
- Molding removal made simple
- Great for around air vents





MUS AVE TOO

PLASTIC DISASSEMBLY TOOLS

3PC CLIP SET DF-618XL

- · Removes fasteners & clips
- · Great for upholstery removal
- · Disassemble door panels
- 245x11, 370x11, 250x5mm

5PC CLIP KIT DF-618LK

- · For plastic fasteners & clips
- · Used for upholstery removal
- · Door panel removal
- Angled & curved for leveraging











PLASTIC DISASSEMBLY TOOLS

DELUXE TRIM SCRAPER SET DF-623TPS

- · Safely remove interior & exterior trim pieces
- · Velcro enclosed canvas pouch
- Remove air vents, door trim, dashboard pieces, plastic trunk guards, or any delicate pieces
- Ninja Warrior Set



TRIM PANEL SET

DF-621TPS



PROFESSIONAL TOOL SET

12 PIECES

- Trim panel popper set
- Two pry bars
- · Nine double-sided clip removers
- · Double-sided dead blow hammer
- · Blow molded hard case
- Detail Set







27

PIECES

TRIM PANEL SCRAPER SET DF-620TPS

SAVE DELICATE PARTS

12 PIECES

- - · Easily save delicate trim pieces
 - · Includes metal pry bar
 - · Store in canvas pouch with Velcro enclosures
 - Tradesman Set



PLASTIC ASSEMBLY TOOLS

SUCTION GUN DF-SG70

- · Safely remove head/tail lights and glass-like surfaces
- · Hold windows in place while working on window regulators
- · Quick release button



SENSOR HOLE PUNCH DF-EZ10

· Precise and clean way to create holes

SLIMLINE RIVETER

DF-CT887

· 2" gap clearance

Install difficult plastic rivets

Works around wheel arches
Includes 5.0 & 6.3mm rivets

FQUI

CONSUMARIES

PLASTIC RIVETS

5.0mm (50 pc) DF-CT887RS

6.3mm (50 pc) DF-CT887RL

- Cut holes in plastic bumpers up to 5mm in thickness
- · Will not damage the paint



SWIVEL RIVETER DF-CT888



Install difficult to access plastic rivets

- 360° rotational head
- · Includes 5.0 & 6.3mm rivets





CONSUMABLES PLASTIC RIVETS 5.0mm (50 pc) DF-CT887RS 6.3mm (50 pc) DF-CT887RL



BLOW MOLDED

CASE INCLUDED

STATICZAP STATIC ELIMINATION TOOL



STATIC ELIMINATION TOOL



STATIO ZAT



STATICZAP DF-EZAP

- Neutralizes the static charge
- Eliminates dust attraction
- · Metallic sparkle will stand out
- · Easy to use, just hook up to air hose and go
- · Lithium ion battery powered

The StaticZap incorporates the efficiency and power of an air amplifier with the proven technology of corona ionization to produce a highly effective anti-static blow-off gun.

Perform the anti-static blow off before starting and at every stage in the painting process to produce a finish that looks like glass. Using this tool cuts down the time needed for wet sanding and buffing, saving labor on post work.

REPLACEMENT PARTS:

• Emitter Pins (5 pc) | DF-ZAP01

• Filter Kit (1 pc) | DF-ZAP02





Kit includes: • Lightweight Durable Gun • Rechargeable Lithium Ion Battery • Two Emitter Pins • Safety Keys • Storage Case

ULTRA DING MASSAGER

DF-DM555UDX

- · Dings, dents, & hail damage
- · Easy to use & learn
- · Special nibs for crease repair
- · Improved kit with everything
- · Works on steel or aluminum
- · Use on OEM paint only

Kit Includes:

x24 Assorted Pulling Nibs (DF-DM15) x12 Glue Sticks (DF-DM520GS) 120v Glue Gun (DF-DM530GG) Knockdown Tool (DF-KDTE) Round Knockdown Tip (DF-KDRT) Pointed Knockdown Tip (DF-KDPT) Squeeze Puller (DF-DM540SP) Slide Hammer (DF-DM540SP) Slide Hammer (DF-DM530SH) T-Puller (DF-TPG) Shaping Tools Plastic Scraper Stick (DF-WK30) Release Agent (DF-DM520RA) Blow Molded Case

Optional Upgrades:

High Strength Glue (DF-HS10) Prof. Strength Glue (DF-PG10)




PDR NIBS (10 pc)

SHAPE TEXTURE	SIZE	PART #
Round Ridge	15mm	DF-DM15FR
Round Ridge	20mm	DF-DM20FR
Round Ridge	25mm	DF-DM25FR
Round Ridge	32mm	DF-DM32FR
Round Ridge	36mm	DF-DM36FR
Round Ridge	41mm	DF-DM41FR
Round Pimple	32mm	DF-DM32FP
Round Pimple	36mm	DF-DM36FP
Round Pimple	41mm	DF-DM41FP
Round Dimple	16mm	DF-DM16FD
Round Dimple	21mm	DF-DM21RD
Round Dimple	26mm	DF-DM26RD
Oval Spine	33x23mm	DF-DM33SO
Oval Spine	40x28mm	DF-DM40SO
Oval Spine	48x33mm	DF-DM48SO

SHAPE TEXTURE	1
Oval Ridge	39
Oval Dimples	- 23
Oval Dimples	1
Oval Pimple	- 23
Oval Pimple	96
Rectangle Ridge	- 23
Rectangle Ridge	56
Rectangle Pimple	- 8
Rectangle Lines	1






Variety Pack (24 Piece) DF-DM24VP



GLUE PULLER XTREME DF-GPX

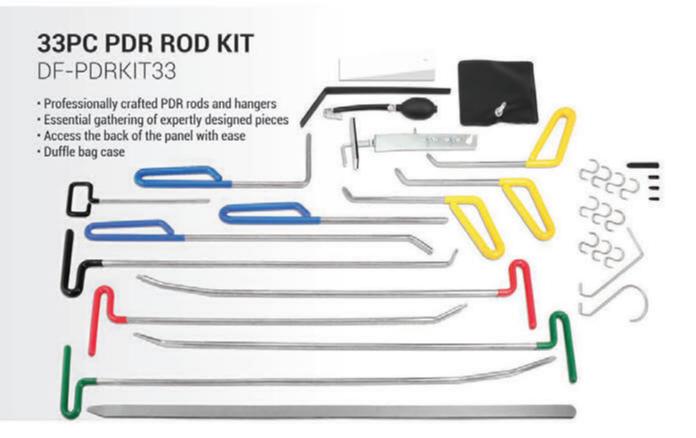
- · Fix major dents with no heat input
- · Critical for repairing heat sensitive materials
- · Save time by avoiding welding/arc procedures
- · Repair without damaging undercoating





Kit Includes: Ringed Pullirg Pads (1-5 Ringed) Knockdown Tool with 4 Heads Pulling Rig with 3 bars Plastic Scrater Stick (DF-WK30) Release Agent Glue Gun Glue Samples Blow Molded Case

Optional Upgrades: High Strength Glue (DF-HS10 Prof. Strength Glue (DF-PG10)



DING ENHANCER SHIELD

DF-DM55DE

From body shop estimating to dealer service check-ins, document the damage by highlighting the dings.

Sturdy grab handle

- Large 31" diameter
- Collapsible with storage bag

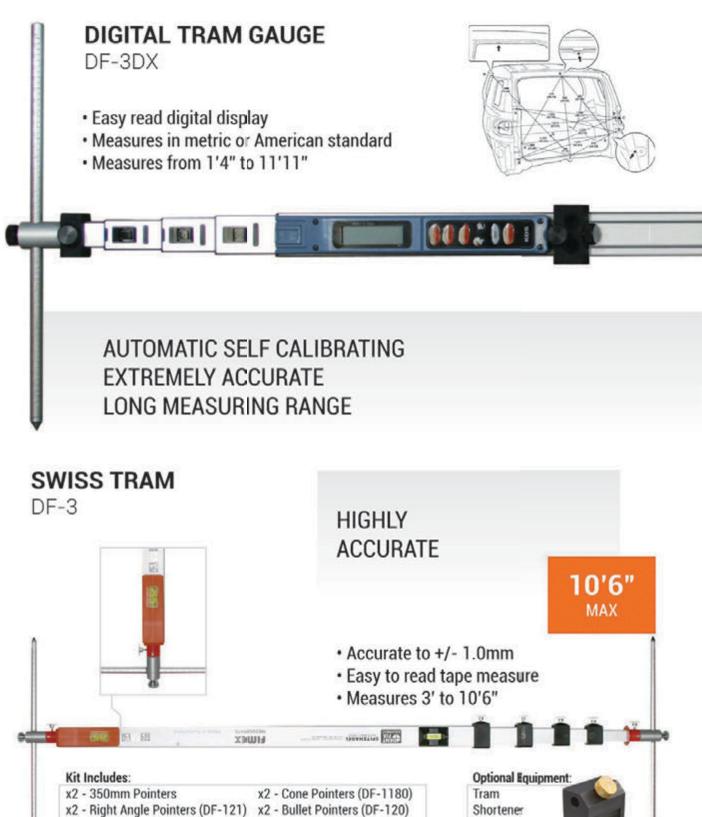


DOCUMENT THE DAMAGE

WRITE PERFECT ESTIMATES

8PC PDR ROD KIT DF-PDRKIT8 · Great introductory set of PDR tools All basic tools needed to start working · Case zips up for easy transportation CASE FOR MOBILE TECHS






x1 - Nylon Storage Bag



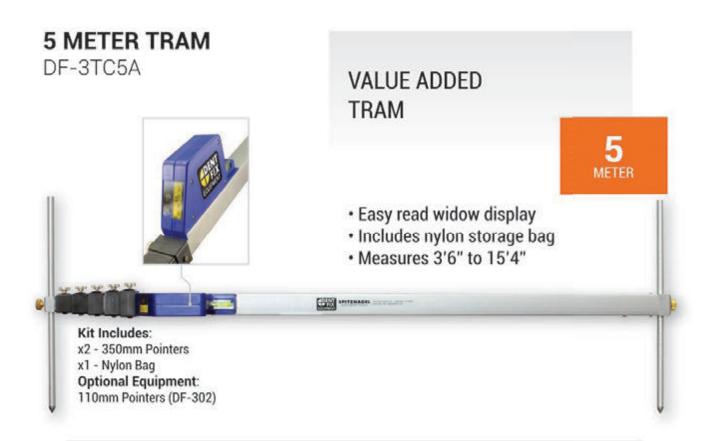
(DF-311)

TRAM GAUGES





TRAM GAUGES



SELF CENTERING TIPS

DF-3TCAS





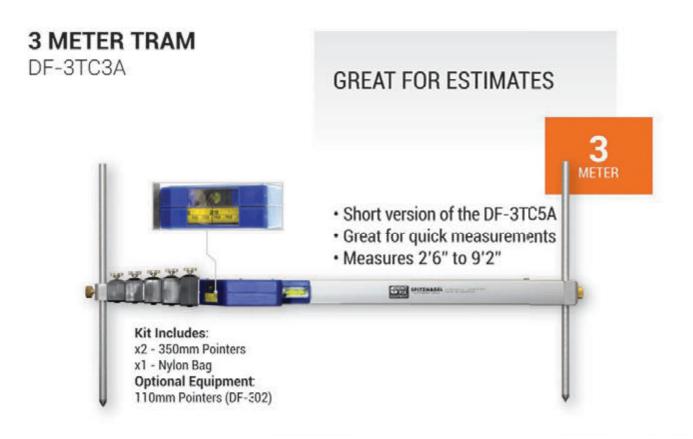
POINTERS ARE SELF CENTERING




- · No more second guessing when centering
- · Higher accuracy when measuring
- Upgrade for DF-3TC3A & DF-3TC5A
 - Kit Includes: x2 Cone Adapters x2 Small Bolt Adapters x2 Large Bolt Adapters x2 Extension Bars Foam Drawer Insert









LED LIGHTING

FLEX-O-LIGHT DF-LED110

· Bright light with multiple mounting options

- · Illuminate the out of sight areas
- 1 Year warranty







MAGNETIC LED LIGHT

DF-LED935

· Super bright COB (Chip on board) LED

· Hang the lamp by the magnetic swivel base



MAGNETIC CLAMP DF-PC203

· Strong & fast way to secure parts

- · For a controlled spray painting/coating
- Magnetic base & powerful wedge grip

DOOR PROP STICK DF-DPS1

- · Secures a door, hatch, or hood in one position
- Three adjustments settings (11", 13", 15")
- · Good for left or right use



WORKS GR

TORNADOR

TORNADOR BLACK

DF-Z020



TURBO CHARGED



- · Double the power of the Tornador Classic
- · Low wear and maintenance
- Feature & Benefit

AIR PRESSURE	AIR INLET
5.2-6.4 CFM @ 90PSI	1/4"
FREE SPEED RPM	WEIGHT (DRY)
3,600	1.34 lbs

TORNADOR CLASSIC

DF-Z010



ADD LIQUID CLEANERS



- · Pulse cleaning gun with reservoir
- · Excellent for soft surface cleaning
- Efficiently delivers additives in a fine mist ALSO AVAILABLE: WITH BRUSH (DF-Z010B)

AIR PRESSURE	AIR INLET
5.2-6.4 CFM @ 90PSI	1/4"
JAR CAPACITY	WEIGHT (DRY)
32 oz	1.34 lbs



TORNADOR

TORNADOR **BLOW OUT TOOL**

DF-Z014



PULSE CLEANING



32

OZ JAR

- · Pulsation of air will beat the dirt out
- · Durable alloy construction
- · Patented tube provides tornador action

AIR PRESSURE	AIR INLET
5.2-6.4 CFM @ 70PSI	1/4"
FREE SPEED	WEIGHT
3,600	15 oz



5.2-6.4 CFM @ 90PSI	1/4"
LIQUID CONSUMPTION	WEIGHT
@70 PSI 1 min: 32 oz	2 lbs (0.90 kgs)





NEED VIDEOS?



